FOLIATE



•••





"Discover the FOLIATE Collection: a harmonious blend of nature-inspired beauty and contemporary style in 600x1200 mm left matte tiles. Adorned with intricate foliage patterns, each tile brings a touch of organic elegance to your space. Immerse yourself in the tranquil ambiance of nature indoors with the FOLIATE Collection, where every tile embodies timeless sophistication and natural charm."





FOLIATE

400 × 10000 × 10000 × 1000 × 1000 × 1000 × 1000 × 1000 × 1000 × 1000 ×

"In our eyes, the FOLIATE Collection encapsulates the harmony of nature and modern aesthetics. These 600x1200 mm left matte tiles boast intricate foliage designs, bringing a serene ambiance to any room. Crafted with precision, each tile reflects our dedication to blending organic beauty with contemporary style. Immerse yourself in the tranquil allure of the FOLIATE Collection, where every surface whispers of timeless elegance and natural charm."





"EVOLUTION: Where Design Meets Progress. Embrace the future of aesthetics with our cutting-edge solutions. From timeless classics to bold innovations, we cater to every style and preference. Experience the evolution of elegance as we redefine the art of living. Elevate your spaces with EVOLUTION and step into a world of endless possibilities."





"After installing our tiles, your space transforms into an immersive sanctuary of luxury and style. Feel the difference with every step as you experience the seamless blend of comfort and sophistication. With our tiles, every touch, every sight, and every moment becomes an invitation to indulge in unparalleled elegance. Elevate your living experience with our premium tile solutions and let your space resonate with timeless beauty and unmatched quality."



Index....

FOLIATE COLLECTION



Aster Leafy Grey



Fossil Leafy



Aster Leafv



Botanic Elegance





Evergreen Harmony







Fossil Leafy Beige





Harmony Forest Green









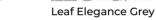
Holly Harmony Grey



Foliage Fusion Beige

Holly Harmony







Leaf Elegance



Leafy Eligance Green







Venis Green



Leafy Eligance Grey

Venis Grey



Leafy Eligance Gris



Pine Charcoal





Macau Orchid



Pine Peragon







Screne Forest



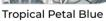


Orchid Overlays









Natural Impress





"The finely created FOLIATE Collection enhances any environment's beauty. This series blends into many interiors with its 600x1200 mm left matte tiles with delicate plant motifs. Every tile is carefully created to convey natural beauty and modern elegance, creating a peaceful atmosphere. The FOLIATE Collection blends classic elegance with modern sophistication to make any area appealing."













ASTER LEAFY GREY

FORMAT	
600X1200MM	

FINISH MATT











ASTER LEAFY

FORMAT	
600X1200MM	

FINISH MATT









BOTANIC ELEGANCE

FORMAT	
600X1200MM	

FINISH MATT

Botanic Elegance 600x1200MM | MATT 0

10

Lama

T







EVERGREEN HARMONY

FORMAT	
600X1200MM	

FINISH MATT









FOLIAGE FUSION BEIGE

FORMAT	
600X1200MM	

FINISH MATT





Foliage Fusion Beige 600x1200MM | MATT







FOLIAGE FUSION SKY

FORMAT	
600X1200MM	•













FOSSIL LEAFY BEIGE

FORMAT	
600X1200MM	



Fossil Leafy Beige

14144 14144

2

in







FOSSIL LEAFY

FORMAT	
600X1200MM	

FINISH MATT











HARMONY FOREST GREEN

FORMAT	
600X1200MM	

FINISH MATT









HARMONY FOREST

FORMAT	
600X1200MM	

FINISH MATT



The second second

Harmony Forest 600x1200MM | MATT







HOLLY HARMONY GREY

FORMAT	
600X1200MM	

FINISH MATT

Holly Harmony Grey 600x1200MM | MATT 0







HOLLY HARMONY

FORMAT	
600X1200MM	

FINISH MATT









LEAF ELEGANCE GREY


FORMAT	
600X1200MM	

FINISH MATT

Leaf Elegance Grey 600x1200MM | MATT







LEAF ELEGANCE

FORMAT	
600X1200MM	

FINISH MATT











LEAFY ELIGANCE GREEN

FORMAT	
600X1200MM	

FINISH MATT

____×









LEAFY ELIGANCE GREY

FORMAT	FIN
600X1200MM	MATT

IISH



Leafy Eligance Grey 600x1200MM | MATT ALLA







LEAFY ELIGANCE GRIS

FORMAT	FINIS
600X1200MM	MATT

SH









MACAU ORCHID

FORMAT	
600X1200MM	











NATURAL BEAUTY

FORMAT	
600X1200MM	

FINISH MATT

____X









NATURAL IMPRESS

FORMAT	FINISH
600X1200MM	MATT









ORCHID OVERLAYS

FORMAT	
600X1200MM	


FINISH MATT












PETAL NATURAL





600x1200MM | MATT







PETAL PATHWAYS

FORMAT	FINISH
600X1200MM	MATT



Petal Pathways 600x1200MM | MATT

-

03

-

10.0

-







PINE CHARCOAL

FORMAT	
600X1200MM	













PINE PERAGON

FORMAT	
600X1200MM	











Pine Peragon 600x1200MM | MATT







SCRENE FOREST

FORMAT	
600X1200MM	













TROPICAL PETAL BLUE



FINISH MATT



Tropical Petal Blue

11

-







TROPICAL PETAL

FORMAT	
600X1200MM	

FINISH MATT











VENIS GREEN

FORMAT	F
600X1200MM	MA

FINISH









VENIS GREY

FORMAT	FINISH
600X1200MM	MATT









VERDANT HARPAR

FORMAT	FIN
600X1200MM	MATT

IISH



 $\frac{dr}{dr} = \frac{dr}{dr} = \frac{dr$

 $\frac{\partial m \cdot \mu}{\partial m} = \frac{\partial m \cdot \mu}$


in.

Verdant Harpar 600x1200MM | MATT

1







VERDANT VENIS

FORMAT	FINISH
600X1200MM	MATT



Verdant Venis 600x1200MM | MATT

TECHNICAL SPECIFICATION

TEST DESCRIPTION	TEST METHOD	ISO STANDARD 13006 B1A TILES	VALUE
Length And Width	BS EN ISO 10545-2	± 0.6%	± 0.3%
Thickness	BS EN ISO 10545-2	± 5.0%	± 3.0%
Straightness Of Sides	BS EN ISO 10545-2	± 0.5%	±0.3%
Rectangularity	BS EN ISO 10545-2	± 0.6%	± 0.3%
Surface Flatness	BS EN ISO 10545-2	± 0.5%	± 0.3%
Water Absorption	BS EN ISO 10545-3	≤ 0.5%	≤ 0.05%
Breaking Strength	BS EN ISO 10545-4	≤1300N	≤ 1500N
Modulus Of Repture	BS EN ISO 10545-4	≤ 35N/MM ²	≤ 45N/MM ²
Resistance To Deep Abrasion	BS EN ISO 10545-6	≤ 175MM³	≤ 150MM ³
Linear Thermal Expansion	BS EN ISO 10545-8	≤ 9x10 ⁻⁸ °C1	≤ 7x10 ⁻⁶ °C ¹
Thermal Shock Resistance	BS EN ISO 10545-9	No Visible Defect	No Visible Defect
Frost Resistance	BS EN ISO 10545-12	Frost Proof	Frost Proof
Resistance To Chemicals	BS EN ISO 10545-13	No Visible Effect	No Visible Effect
Resistance To Stains	BS EN ISO 10545-14	Manufacturer To State Class	Stains Removed Min [®] Class ²
Colour Resistance	BS EN ISO 10545-16	No Damage	No Damage
Colour Resistance To UV Light	DIN 51094	No Change In Color	No Change In Color
Scratch Hardness (MOH's Scale)	EN 101	≥6 MOH'S	≥7 MOH'S
Surface Quality	BS EN 10545-2	Min. 95%	No Visible Effect
Skid Resistance (friction Co-efficient)	BS EN 10545-17	>0.4	>0.4
Moisture Expansion	-	Nill	Nill

PACKING DETAILS

DIMENSION	PIECES	WEIGHT PER BOX	COVERAGE
600x1200MM	2	28 KG	1.44 Sq. MTR.
600x600MM	4	26.5 KG	1.44 Sq. MTR.



•

EVOLUTION CERAMIC

8-A, National Highway, Lakhdhirpur Road, Morbi - 363 641, Gujarat, India.

Tel: (+91) 98257 75753 info@evolutionceramic.com www.evolutionceramic.com